

The data in this report is a summary of data taken from the Spring, Fall, and Summer 2022 Graduate Surveys. It also includes general information about the number of degrees awarded and the level of degree. The survey is administered through the Class Climate system graduates six months after graduation.

## **Degrees Awarded**

There were **488 degrees** awarded in 2022 to **362 unique individuals**. The percentage of the degrees awarded at each level are given below.

Level	Number of Degrees	Percentage of Degrees
Certificate	16	3.3%
Associate	148	30.3%
Bachelor's	324	66.4%
	488	100.0%

Table 1: Number and Percentage of Degrees by Level

Many students earned multiple degrees. The following table breaks the data down by the number of degrees earned.

Number of Degrees Earned	Number of Graduates	Percentage of Graduates
One Degree	261	72.1%
Two Degrees	78	21.5%
Three Degrees	21	5.8%
Four Degrees	2	0.6%
	362	100.0%

Table 2: Number of Concurrent Degrees Earned by Graduates

The number of degrees are broken down by College and School in **Table 3**. For a list of programs by School, please see **Appendix A**. These data show that the College of Innovation and Solutions awarded the most degrees and had the most individuals at the college-level. The School of Criminal Justice, Fire Science, and Emergency Services had this distinction at the school-level. \*Note that some individuals earned degrees from two different Schools, so the numbers in the last column will not sum to 362. A majority of students earning multiple degrees, earned those degrees from the same School.

College	School	Degrees Awarded	Individuals by School*
College of Criminal Justice and Emergency Responders	School of Criminal Justice, Fire Science, and Emergency Services	97	57
	School of Arts and Letters	1	1
College of Education and Liberal Arts	School of Education	14	14
	School of General Studies	47	46
College of Health and Behavior	School of Kinesiology and Behavioral Sciences	68	43
Dellavior	School of Nursing	40	40
	Lukenda School of Business	62	57
College of Innovation and Solutions	School of Computer Science and Mathematics	7	7
	School of Engineering and Technology	42	38
College of Science and the Environment	School of Natural Resources and Environment	57	50
	School of Science and Medicine	53	41
		488	

Table 3: Number of Degrees and Individuals by School

## **Response Rate**

The **overall response rate of those surveyed was 55.2%**. Removing overlap from multiple degrees to avoid double-count individuals, the response rate can be broken down as follows in **Table 4**.

			Responses	D	Data hu
Callana	Cabaal	Individuals	by Individual	Response	•
College	School	individuals	Individual	Deg	ee
College of Criminal Justice and Emergency Responders	School of Criminal Justice, Fire Science, and Emergency Services	56	20	35.7%	35.7%
College of Education and Liberal	School of Arts and Letters	1	1	100.0%	
College of Education and Liberal Arts	School of Education	14	6	42.9%	46.2%
	School of General Studies	24	11	45.8%	
	School of Kinesiology and Behavioral				
College of Health and Behavior	Sciences	40	19	47.5%	51.3%
	School of Nursing	40	22	55.0%	
	Lukenda School of Business	56	41	73.2%	
College of Innovation and	School of Computer Science and	-	2	<b>60.0</b> %	76.8%
Solutions	Mathematics	5	3	60.0%	
	School of Engineering and Technology	38	32	84.2%	
College of Science and the Environment	School of Natural Resources and				
	Environment	50	21	42.0%	51.1%
	School of Science and Medicine	38	24	63.2%	
		362	200		55.2%

		Desmost	Survey Responses	-	
College	School	Degrees	by Degree	Respons	se Rate
College of Criminal Justice and Emergency Responders	School of Criminal Justice, Fire Science, and Emergency Services	97	34	35.1%	35.1%
College of Education and Liberal	School of Arts and Letters	1	1	100.0%	
Arts	School of Education	14	6	42.9%	45.2%
	School of General Studies	47	21	44.7%	
	School of Kinesiology and Behavioral				
College of Health and Behavior	Sciences	68	30	44.1%	48.1%
	School of Nursing	40	22	55.0%	
	Lukenda School of Business	62	46	74.2%	
College of Innovation and Solutions	School of Computer Science and Mathematics	7	5	71.4%	78.4%
	School of Engineering and Technology	42	36	85.7%	
	School of Natural Resources and				
College of Science and the Environment	Environment	57	23	40.4%	54.5%
Environment	School of Science and Medicine	53	37	69.8%	
		488	261		53.5%

#### Table 5 Response Rate by Degrees Conferred

## Employment

There are multiple questions on the survey about employment and employment in the field. The data in the next two tables also include some information about students continuing their education. Because students earning only an associate degree often continue and many of our programs have a high percentage of students seeking further study, it is valuable to view these numbers together. In a later section, those continuing their education will be broken down further to differentiate between those seeking further certification, associate degrees, bachelor's degrees, professional degrees, or graduate degrees.

**Table 6** provides information about the employment and educational status of graduates by individual. The rates are separated by school. In most cases, there is some overlap between graduates who are employed with those who are continuing their education, so the overall rate is also included.

	Employment	Continuing Their	Employed or Continuing Their
School	Rate	Education	Education
School of Criminal Justice, Fire Science, and Emergency Services	60.0%	50.0%	90.0%
School of Arts and Letters	100.0%	0.0%	100.0%
School of Education	100.0%	33.3%	100.0%
School of General Studies	71.4%	42.6%	95.2%
School of Kinesiology and Behavioral			
Sciences	61.9%	61.9%	95.2%
School of Nursing	100.0%	9.1%	100.0%
Lukenda School of Business	76.2%	21.4%	95.2%
School of Computer Science and			
Mathematics	100.0%	0.0%	100.0%
School of Engineering and Technology	96.7%	22.6%	100.0%
School of Natural Resources and			
Environment	85.7%	14.3%	90.4%
School of Science and Medicine	77.8%	29.6%	92.5%
Overall	83.4%	29.6%	95.0%

#### Table 6: Rates of Employment and Continued Studies

Graduates were also asked if they were employed in a field related to their major. That information is included in **Table 7**, again seen through the lens of continuing studies. Examples of employers and job titles are provided in **Appendix B**.

	Employed in	Continuing Their	Employed in Field or Continuing
School	Field	Education	Their Education
School of Criminal Justice, Fire Science, and Emergency Services	45.0%	50.0%	85.0%
School of Arts and Letters	100.0%	0.0%	100.0%
School of Education	83.3%	33.3%	80.0%
School of General Studies	52.4%	42.6%	76.2%
School of Kinesiology and Behavioral			
Sciences	38.1%	61.9%	80.9%
School of Nursing	100.0%	9.1%	100.0%
Lukenda School of Business	73.8%	21.4%	92.9%
School of Computer Science and Mathematics	80.0%	0.0%	80.0%
School of Engineering and Technology	90.3%	22.6%	96.8%
School of Natural Resources and			
Environment	81.0%	14.3%	85.7%
School of Science and Medicine	66.7%	29.6%	85.2%
Overall	73.9%	29.6%	84.4%

#### Table 7: Employment in Field and Continuing Studies Rates

Graduates were also asked whether or not they were actively seeking employment. These rates are included in **Table 8**.

School	Actively Seeking Employment
School of Criminal Justice, Fire Science, and Emergency Services	20.0%
School of Arts and Letters	0.0%
School of Education	0.0%
School of General Studies	4.8%
School of Kinesiology and Behavioral Sciences	0.0%
School of Nursing	0.0%
Lukenda School of Business	4.8%
School of Computer Science and Mathematics	0.0%
School of Engineering and Technology	3.2%
School of Natural Resources and Environment	14.3%
School of Science and Medicine	11.1%
Overall	7.0%

#### **Table 8: Graduates Actively Seeking Employment**

Graduates were asked whether or not they were employed in the state of Michigan. The rates in **Table 9** represent graduates employed in Michigan as a percentage of graduates who are employed (and not as overall rates which include those who are not employed).

School	Employed in Michigan
School of Criminal Justice, Fire Science, and Emergency Services	83.3%
School of Arts and Letters	0.0%
School of Education	83.3%
School of General Studies	80.0%
School of Kinesiology and Behavioral Sciences	61.5%
School of Nursing	95.5%
Lukenda School of Business	81.3%
School of Computer Science and Mathematics	60.0%
School of Engineering and Technology	53.3%
School of Natural Resources and Environment	50.0%
School of Science and Medicine	76.2%
Overal	71.3%

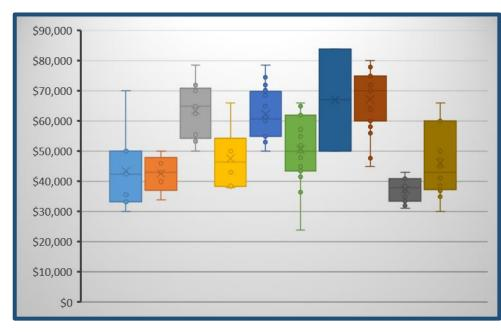
#### Table 9: Employed in Michigan

Graduates were asked for their starting salary. The data below in **Table 10** is based upon those graduates who said that they were employed in a field related to their major and who provided salary data. The data excludes graduate teaching and research assistantship salaries. Overall, the average has increased by over \$10,000 from the average in 2021.

School	Average Salary in the Field	Median Salary in the Field
School of Criminal Justice, Fire Science, and Emergency Services	\$43,469	\$42,432
School of Arts and Letters	Redacted	Redacted
School of Education	\$42,600	\$43,000
School of General Studies	\$63,528	\$65,000
School of Kinesiology and Behavioral Sciences	\$47,633	\$46,500
School of Nursing	\$62,334	\$60,680
Lukenda School of Business	\$59,919	\$51,000
School of Computer Science and Mathematics	\$67,000	\$67,000
School of Engineering and Technology	\$67,201	\$70,000
School of Natural Resources and Environment	\$37,291	\$38,000
School of Science and Medicine	\$46,110	\$43,050
Overall	\$54,915	\$54,176

Table 10: Average and Median Salaries in Field

In Figure 11, boxplots show the spread of the salary data.



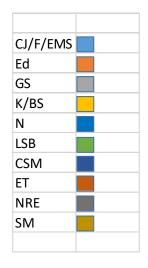


Figure 11: Spread of Salary Data

## **Continued Studies**

The breakdown of the percentage of graduates who are continuing their studies is included in **Table 12**. A list of example graduate and professional schools is located in **Appendix C**.

School	Certificate	Associate	Bache lor's	Master's	Doctorate	Professional	Non-Degree	Total
School of Criminal Justice, Fire Science, and								
Emergency Services	15.0%		15.0%	15.0%			5.0%	50.0%
School of Arts and Letters								0.0%
School of Education				16.7%		16.7%		33.3%
School of General Studies	4.8%		23.8%	9.5%		4.8%		42.6%
School of Kinesiology and Behavioral								
Sciences	9.5%		4.8%	33.3%	9.5%	4.8%		61.9%
School of Nursing				4.5%	4.5%			9.1%
Lukenda School of Business	4.8%			11.9%		2.4%	2.4%	21.4%
School of Computer Science and Mathematics								0.0%
School of Engineering and Technology			6.5%	9.7%	6.5%			22.6%
School of Natural Resources and								
Environment			4.8%	4.8%	4.8%			14.3%
School of Science and Medicine			3.7%	14.8%	11.1%			29.6%
Overall	3.5%	0.0%	6.5%	13.1%	4.5%	1.0%	1.0%	29.6%

Table 12: Percentage of Graduates Continuing Studies by Level

## Preparedness

Graduates were asked to rate themselves on a scale from one to five in the area of preparedness. These data are shown in **Figure 13**. The question asked, "**How well do you feel your LSSU degree prepared you for your work?**" A one on the scale reflected "not well prepared" and a five reflected "well prepared". The figure contains data by School and the overall summary.

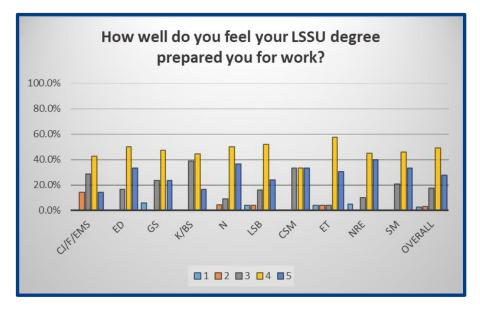


Figure 13: Preparation—Percentage of Graduates by Category

# Appendix A: Programs by College and School

## **College of Criminal Justice and Emergency Responders**

## School of Criminal Justice, Fire Science, and Emergency Services

Crim Jus Homeland Security-BS	13
Criminal Justice Correction-A	4
Criminal Justice Law Enforce-A	20
Criminal Justice-BS	32
Fire Science Generalist Cert-B	11
Fire Science Generalist Non Ce	1
Fire Science-A	8
MCOLES certificate	1
Paramedic Technology AS	7

## **College of Education and Liberal Arts**

## **School of Arts and Letters**

Program	<b>Degrees Conferred</b>
Communication-BA	1

## **School of Education**

Program	Degrees Conferred
Early Childhood Education-A	1
Early Childhood Education-BS	5
Elementary Ed-Special Ed-BS	1
Elementary Education-BS	3
English Lang Lit Elem Ed-BA	4

## **School of General Studies**

Program	Degrees Conferred
Arts and Letters-BS	2
General Studies-A	35
General Studies-BA	1
General Studies-BS	5
Liberal Arts-AA	4

## **College of Health and Behavior**

## School of Kinesiology and Behavioral Sciences

Program	Degrees Conferred
Health Fitness Specialist-A	22
Kinesiology-BS	28
Political Science-BS	3
Psychology-BS	8
Social Science	3
Social Science-BS	3
Social Work	1

# School of Nursing

Program	<b>Degrees Conferred</b>
Nursing-BS	39
Nursing-Post Licensure-BS	1

## **College of Innovation and Solutions**

## Lukenda School of Business

Program	Degrees Conferred
Accounting-BS	15
Business Adm-Entrepreneurship-	3
Business Administration-A	3
Business Administration-BS	6
Business Adm-Intl Business-BS	2
Business Adm-Management-BS	10
Business Adm-Marketing-BS	7
Culinary Arts Chef-C	5
E-Marketing-C	6
Finance and Economics-BS	4
Technical Accounting	1

## School of Computer Science and Mathematics

Program	<b>Degrees Conferred</b>
Computer Networking-BS	2
Computer Science-A	1
Computer Science-BS	3
Internet/Network Specialist-A	1

## School of Engineering and Technology

Program	<b>Degrees Conferred</b>
BS Robotics Engineering	1
Computer Engineering-BS	3
Electrical Eng Technology-BS	1
Electrical Engineering-BS	1
General Engineering Technology	3
General Engineering-A	3
Manufacturing Eng Tech-A	2
Manufacturing Eng Tech-BS	4
Mechanical Engineering-BS	24

## **College of Science and the Environment**

## **School of Natural Resources and Environment**

Program	<b>Degrees Conferred</b>
Conservation Biology-BS	7
Environmental Science-BS	6
Fisheries Wildlife Management-	27
Geographic Information Systems-C	1
Geology-BS	6
Geospatial Technology	1
Natural Resources Technology-A	6
Parks and Recreation-BS	3

## School of Science and Medicine

Program	Degrees Conferred
Biochemistry	4
Biology	4
Biology Food and Ecology	1
Biology Pre-Med	6
Biology Pre-Vet	1
Biology-BS	3
Cannabis Chemistry-BS	9
Cannabis Production-C	3
Cannabis Science-A	4
Chemistry-A	3
Chemistry-BS	3
Clinical Laboratory Science-BS	4
Forensic Chemistry-BS	3
Pre-Professional Sciences	5

# **Appendix B: Example Employers and Job Titles**

## **College of Criminal Justice and Emergency Responders**

## School of Criminal Justice, Fire Science, and Emergency Services

## **Employers**

Chippewa County Prosecutors Office Menominee County Courthouse Ontario Ministry of Children, Community and Social Services

### Job Titles

Crime Victim Advocate for the Prosecuting Attorney EMT/Dispatcher Family Preservation Worker

## **College of Education and Liberal Arts**

## **School of Arts and Letters**

Employer Redacted

### **Job Title**

Redacted

## **School of Education**

### **Employers**

Boyne City Public Schools Huron-Superior Catholic District School Board

## **Job Titles**

Elementary Teacher Lead in a Great Start Readiness Program Classroom JKL Bahweting Lewiston Elementary School Rudyard Elementary School

**Occasional Teacher** 

Precision Edge Sault Ste Marie Fire Department Sault Ste Marie Police Department Star EMS Wellspring Lutheran Services

Firefighter Paramedic Legal Secretary Police Officer Youth Services Officer

### **School of General Studies**

#### **Employers**

Autokinton Bay Mills Indian Community Huron-Superior Catholic District MedTruly Michigan Department of Corrections Michigan Medicine Mission Design and Automation MyMichigan Medical Center Alpena MyMichigan Medical Center Sault Vista Spring

#### **Job Titles**

Controls Engineer Controls Engineer 1 Director of Cardiology Emergency Department Registered Nurse Lifestyle coach Medication and Treatment Specialist Museum Director Occasional Teacher Registered Nurse

### **College of Health and Behavior**

## **School of Kinesiology and Behavioral Sciences**

#### **Employers**

Fit Body Boot Camp Great Lakes Recovery Center Huron-Superior Catholic District Indiana Automotive Fasteners MedTruly MyMichigan Health Pines Behavioral Health

#### **Job Titles**

Case Manager Coach Environmental, Health, and Safety Specialist Exercise Specialist Lifestyle Coach Occasional Teacher

## **School of Nursing**

#### **Employers**

Ascension Genesys Corewell Health Covenant Healthcare Howard Young Medical Center Hurley Medical Center McLaren Northern Michigan Michigan Department of Corrections Michigan Medicine Munson Healthcare Munson Medical Center Munson Medical Center My Michigan Medical Center Sault MyMichigan Medical Center Alpena Spectrum Health Butterworth Hospital

## **Job Titles**

Emergency Department Registered Nurse Intensive Care Unit Registered Nurse Medical Surgical Registered Nurse

## **College of Innovation and Solutions**

### Lukenda School of Business

#### **Employers**

Anderson Tackman and Co Anytime Fitness Arfstrom Pharmacy Bay Mills Indian Community Chandler Pizzi Insurance Agency Cynerge Consulting Inc Eastern Upper Peninsula Independent School District Elliott & Sangster PC Federal Employees of Chippewa County Credit Union George Graham Excavating H4H Hinton Transportation Investments

### **Job Titles**

Accounts Payable AP Specialist TA Assistant Controller Assistant Tennis Coordinator Auditor Bookkeeper Business Manager Cash Office Coordinator State of Michigan Trinity Health Grand Haven Trinity Health Grand Rapids Vista Spring

> Medication and Treatment Specialist Registered Nurse Registered Nurse PN11 Registered Nurse Resident Rehabilitation Registered Nurse Registered Nurse Critical Care

Kenway Mack Slusarchuk Stewart Lake Superior State University Meijer (Office Michigan Works! Midwest Professionals PLLC National Office Products & Printing Nuenergy Operating Peninsula Federal credit Union Plante Moran Precision Edge Sault Tribe of Chippewa Indians Soo Coop Credit Union Sportstime Walmart

Communications Coordinator Consumables Coach (Salaried Manager) Data Analyst Document Retention Clerk Enrollment Services Representative Entry Level Tax Accountant Executive Assistant to the Assistant Executive Director International Tax Staff Joint Interest Accountant Marketing Associate Marketing Director Marketing Specialist Member Services Representative President/Owner Proposal Coordinator/Writer Regional Director of Operations Sales Consultant Staff Accountant Staff Auditor Talent Acquisition/Recruitment

### **School of Computer Science and Mathematics**

#### **Employers**

Anchor Systems Bay Mills Community College General Motors

#### **Job Titles**

Entry Level Software Developer IT Services Coordinator Software Engineer

### School of Engineering and Technology

#### **Employers**

Acme Manufacturing Autokinton Caterpillar EAVX Eckhart Greene Tweed Greenheck Group Industrial Control JR Automation KUKA Robotics L3Harris MEDATech Michigan State University Mission Design and Automation Pre-tec QComp Technologies Ryobi Die Casting (USA) Inc. Superior Fabrication Textron Aviation Tool North, Inc. TRANTEK Automation Veolia Water Technologies & Solutions Willamette Valley Company Youngblood Automation

### **Job Titles**

Automation and Robotics Engineer Automation Engineer Controls Engineer Controls Engineer 1 Design/Project Engineer Finish Process Engineer Jr. Controls Designer Manufacturing Engineer Manufacturing Engineering Tech Mechanical Design Engineer Mechanical Designer Mechanical Engineer Mechanical Engineer - Chassis Integration Medical Robotics Application Engineer Project Engineer Research Assistant Robotics Engineer Systems Control Engineer Technical Account Manager Test Engineer

## **College of Science and the Environment**

## **School of Natural Resources and Environment**

### **Employers**

Alliance Analytical Labs Bay Mills Indian Community Center for Freshwater Research and Education Chippewa/Luce/Mackinac Conservation District CookInlet Aquaculture Fibertec Environmental Services

### **Job Titles**

Assistant Bird Bander Farm Bill Wildlife Biologist Farm Bill Wildlife Biologist Fisheries Technician Invasive Species Technician Lab Technician Marine Technician

## **School of Science and Medicine**

#### **Employers**

Actalent for Pfizer AmSpec Group Baraga county memorial hospital Cambium Analytica Fibertec Environmental Services HighGarden, LLC HonorHealth

### **Job Titles**

Chemist Chemist II Mook Sea Farm North Carolina Department of Environmental Quality Pheasants Forever Three Shores CISMA University of Utah USGS

Oyster Hatchery Technician Research Technician Student Services Contractor Volatiles Lab Analyst Watershed Technician Wildlife Technician

LaGrange Veterinary Clinic Lubrizol Munson Medical Center Northern Biomedical Research Skymint The Peace Corps Toledo Zoo

Cleaning Validation Professional Cultivation Tech Education Interpreter Extraction Tech In Plant Lab Chemist/Analyst Lab Technician Laboratory Supervisor Medical Technologist Necropsy Technician Veterinary Assistant Volatiles Lab Analyst Youth Health Advisor in Malawi, Africa

# **Appendix C: Example Graduate of Professional Schools Reported**

## **College of Criminal Justice and Emergency Responders**

## School of Criminal Justice, Fire Science, and Emergency Services

Merrimack College Michigan State University

## **College of Education and Liberal Arts**

### **School of General Studies**

Eastern Washington University Michigan State University University of Phoenix

## **College of Health and Behavior**

### **School of Kinesiology and Behavioral Sciences**

Eastern Washington University Grand Valley State University Michigan State University Michigan State University College of Law Northern Illinois University College of Law Queens University Western Michigan University

## **School of Nursing**

University of Phoenix

## **College of Innovation and Solutions**

### Lukenda School of Business

Grand Valley State University Michigan State University Michigan State University College of Law Milligan University Northern Michigan University Quinnipiac University

## **School of Engineering and Technology**

Michigan State University Michigan Tech or Western Michigan

## **College of Science and the Environment**

## **School of Natural Resources and Environment**

University of Notre Dame

## **School of Science and Medicine**

Central Michigan University Colorado State University Michigan State or Purdue Michigan Technological University Northern Michigan University University of Michigan